Fig. 1: Reported COVID-19 deaths in ND through Oct. 3rd

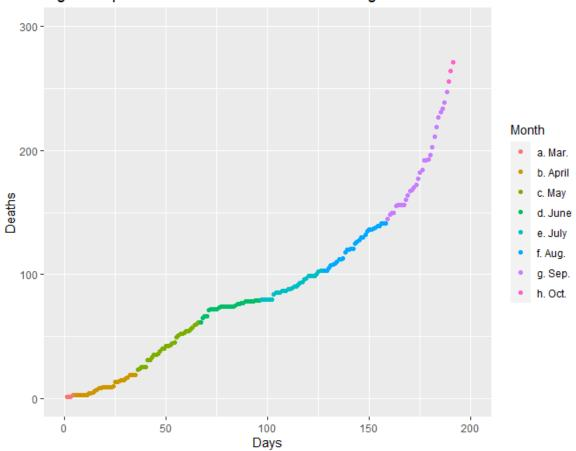


Fig. 2: Deaths through Oct. 3 if we lacked summer lull

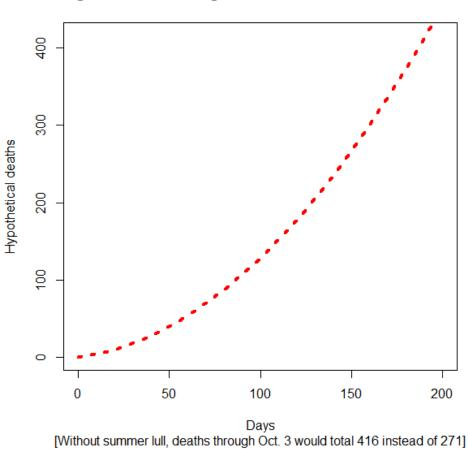
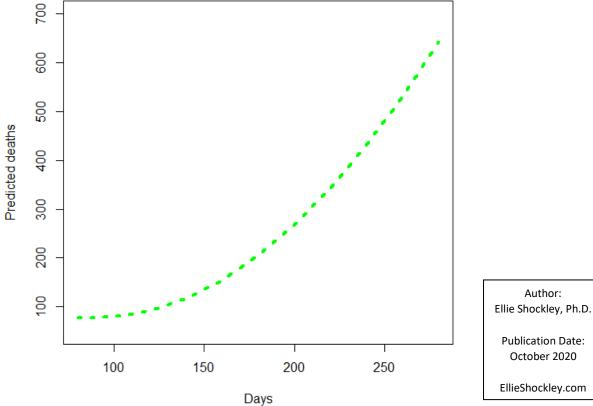


Fig. 3: Predicted COVID-19 deaths in ND through Dec. 31



 $\hbox{Days} \\ \hbox{[Without another lull, approx. 642 North Dakotans will have died by Dec. 31]}$